

Hochschule für Angewandte Wissenschaften Hamburg Hamburg University of Applied Sciences

Project

Department of Automotive and Aeronautical Engineering

Research, Analysis, Evaluation and Selection of Tools for a Completion Center

Author: Etienne Hueber

Examiner: Prof. Dr.-Ing. Dieter Scholz, MSME

Delivered: 30.06.2010

Abstract

This report covers the selection process of tools in order to meet the needs of a Completion Center. The areas covered by this study are design and engineering, data management, quality management, documentation and resource management. The majority of tools which provide assistance in these domains are known as Computer-Aided Design (CAD), Product Lifecycle Management (PLM) and Enterprise Resource Planning (ERP). The case study considered is a medium sized engineering office, looking to establish itself as a Completion Center. The corresponding tool selection is based on different criteria which fit to each category of tools. The results show that a range of different tools needs to be adapted to the entire set of requirements throughout the process chain. Tools must be able to communicate and sometimes be linked to each other. All the management tools (for data or resources) have to be configured and customized according to the company needs and the CAD solution used. The report also investigates possible solutions for additional issues, such as writing technical documentation, using 3D scanners for reverse engineering or using tools certified under Configuration Management II. A catalogues of tools, briefly describing each meaningful tool, is presented in the appendix.





Hochschule für Angewandte Wissenschaften Hamburg Hamburg University of Applied Sciences

DEPARTMENT OF AUTOMOTIVE AND AERONAUTICAL ENGINEERING

Research, Analysis, Evaluation and Selection of Tools for a Completion Center

Project Work

Background

The work covering the entire process chain of a complete aircraft cabin conversion is usually outsourced by the aircraft manufacturer to what is called Completion Centers. A completion centre carries out the conversion of an aircraft starting from the customer request up to aircraft delivery. Some of the tools used inside the Completion Center to perform the engineering work are specified by the ordering customer and have to be bought by the subcontractor. In other instances, tools of the customer can be used by the subcontractor through data links between the subcontractor and the customer. These tools are: CAD-Systems, databases and archives which can be used in the following domains:

- Design and layout
- Design and drawings (also for electric systems)
- Quality management
- Documentation

Task

It is to research, evaluate and compare all the tools to be used inside a Completion Center, which would streamline the engineering processes. This investigation is performed from the point of view of an engineering office, establishing itself as a Completion Centre.

The task consists of:

- Analysis and evaluation of the tools currently used within engineering offices (e.g. tools
 for the layout design, such as tools of the company Pace: Pacelab Cabin, Retrogen, PSUGen). This includes the data-link tools used between the engineering office and the customer.
- Identification of other possible tools (e.g. tools for a 3D representation of the cabin), which could be useful for the process phases of a cabin conversion.
- Research and evaluation of the available tools on the market.
- Proposal of a range of tools for a Completion Center to adopt.

Evaluation criteria need to be identified and proper evaluation methods (e.g. Cross Impact Analysis) needs to be applied for each set of tools.

The investigation should be especially deepened in the area of tools necessary for administrating the drawings (such as PDM - Product Data Management, allowing storage of data and documents as a result of the product development) and indexing and archiving the parts (original and from supplier).

Tools that provide additional assistance and need to be investigated are Enterprise Resource Planning – ERP, which assists in planning resources for the whole enterprise.

The report has to be written in English based on German or international standards on report writing.

Table of Content

		Page
Abstra	ct	2
Project	t Work Description	3
List of	Figures	7
List of	Tables	7
List of	Abbreviations	8
1	Introduction	9
- 1.1	Motivation	
1.2	Purpose of Work	
1.3	Literature	
1.4	Structure of Work	
2	Categories of Tools and Corresponding Requirements	11
2.1	Design and Engineering	
2.2	Analysis and Simulation	
2.3	Data Management	
2.4	Resources Management	
3	Evaluation of Relevant Commercial Tools	14
3.1	Evaluation Criteria	
3.1.1	Design and Engineering	
3.1.2	Analysis and Simulation	
3.1.3	Data Management	
3.1.4	Resources Management	
3.2	Evaluation Method	16
3.2.1	Design and Engineering	16
3.2.2	Data Management	
3.2.3	Resources Management	24
4	Selection of the Best-Rated Tools for the Use within a Completion Center	26
4.1	Evaluation Results	26
4.2	Proposal of a Range of Tools	27
5	Case Study – Special Tools	28
5.1	Digital Mock-up and Rendering	28
5.1.1	3D-Scanners	28
5.1.2	Virtual Reality	29
5.2	Language Conversion	30
5.3	Technical Documentation	
5.3.1	Origin of the Specification S1000D	31
5.3.2	Objectives of the Specification S1000D	31
5.3.3	Tools Using the Specification S1000D	32

5.4	Configuration Management	32
5.4.1	People Certification	
5.4.2	Tools Certification	
5.5	Outsourced Work	
6	Summary and Conclusions	36
List o	f References	37
Appei	ndix A Rendering with Rhinoceros V4	41
Apper	ndix B Summary of Tools' Descriptions	45
B.1	Design and Engineering Tools	45
B.2	Analysis and Simulation Tools	
B.3	Data Management Tools	52
B.4	Resources Management Tools	

List of Figures

		Page
Fig. 5.1	CMII Certification Levels	33
Fig. A1	Rendering with <i>Rhino V4 - Brazil -</i> Material: Glass	41
Fig. A2	Rendering with <i>Rhino V4 - Brazil -</i> Material: Porcelain	42
Fig. A3	Rendering with <i>Rhino V4 - Brazil -</i> Material: Orange Chrome without and with	
	Glossiness	43
Fig. A4	Rendering with <i>Rhino V4 - Brazil -</i> 2 nd Model Designed in <i>CATIA V5</i>	44
Fig. B1	Designed in <i>Rhinoceros</i> and Rendering with <i>Brazil</i>	46
Fig. B2	Rendering with Showcase 2011	47
Fig. B3	Description of SAGE ERP X3 functions	59

List of Tables

		Page
Table 3.1	Evaluation of CAD Tools	16
Table 3.2	Summary of CAD Tools Evaluation	18
Table 3.3	Evaluation of Data Management Tools	18
Table 3.4	Summary of CAD Tools Evaluation	23
Table 3.5	Evaluation of Resources Management Tools	24
Table 4.1	Proposal of a Range of Tools	27
Table 5.1	Portable Laser Scanners Description	28
Table 5.2	Rating Scale for CMII Compliant Tools	34
Table B1	EKM Version Feature Comparison	57

List of Abbreviations

AECMA European Association of Aerospace Industries

ASD AeroSpace and Defence Industries Association of Europe

ATA Air Transport Association of America

CAD Computer-Aided Design

CAE Computer-Aided Engineering
CFD Computational Fluid Dynamics
CM Configuration Management

CPDA Collaborative Product Development Associates (Design/Simulation Council

of industry analyst firm)

CRM Customer Relationship Management

DM Data ModulesDS Dassault Systèmes

DWG Documentation Working Group
ECAD Electrical Computer-Aided Design
ERP Enterprise Resource Planning

EKM Engineering Knowledge Management

FEM Finite Element Methods FEA Finite Element Analysis

MRO Maintenance, Repair and Overhaul
MCAD Mechanical Computer-Aided Design
MPM Manufacturing Process Management

MPS Master Production Scheduling MRP Material Requirement Planning

NASA National Aeronautics and Space Administration

PDM Product Data Management
PLM Product Lifecycle Management
RFID Radio-Frequency Identification
SDM Simulation Data Management

SE Simplified English

SEUC Division at Airbus responsible for Upgrade Cabin Operations

1 Introduction

1.1 Motivation

The conversion of an aircraft cabin is usually outsourced by the aircraft manufacturer to specialized companies called Completion Centers. These companies are able to perform part or the entire process chain of the cabin conversion from the customer request up to the delivery.

An engineering office already specialized in aeronautics and working on the process chain of cabin refurbishing with an aircraft manufacturer is a good candidate to become a Completion Center, due to the experience gained in this area and the familiarity with the tools used in the cabin conversion process. However an independent Completion Center does not require so many tools as an aircraft manufacturer and an intelligent selection of tools to perform all the tasks of the entire process is necessary.

This report is part of the research project CARISMA which is aimed to deliver results to an industrial partner with respect to the vision 'Completion Center'. Three preliminary projects about the analysis of the process "Cabin Conversion" have already been realized and the subject treated here will complete the study by delivering a proposal of a range of tools for a Completion Center to adopt.

1.2 Purpose of Work

The work covers the selection process of a range of software able to assist the Completion Center activities: the analysis and evaluation of the tools currently used within engineering offices but also the identification of other possible tools and their evaluation in order to provide a proposal of a range of tools for a Completion Center to adopt. One of the most important arguments for the selection of new software was that an aircraft life – from design development up to out of service – is in average at least 30 years. Data needs to be available during the whole lifecycle. Therefore, design tools in aeronautical industry must be able to read and access old and future data while ensuring a stable customer service throughout the whole aircraft lifecycle.

1.3 Literature

The primary sources of information for this work are the software's editor release notes. The characteristics and functionalities of each program have been deducted according to the public documents available on their homepages. Additionally the companies were contacted via Email or telephone in order to get more precise information.

1.4 Structure of Work

The Report is comprised of five chapters, besides the introductory and the conclusion chapter.

- **Chapter 2** Categories of Tools and Corresponding Requirements presents the categorization of tools. It includes a short description of each category.
- **Chapter 3 Evaluation of Relevant Commercial Tools** presents commercial tools suitable for an independent Completion Center, some of which are able to replace the non-commercial tools previously used as an Airbus partner. The description of the functionalities of the different selected tools is followed by a short evaluation of the capabilities and a comparison between tools of a same category.
- Chapter 4 Selection of Best-Rated Tools for the Use within a Completion Center summarizes the most important results of the evaluation and proposes a range of tools to assist the Completion Center activities.
- Chapter 5 Case Study Special Tools presents tools able to perform additional functions within a Completion Center. The functions mentioned in this chapter are not essential but can help by increasing the work quality and by saving time.

Appendix A presents exemplary illustrations obtained with a rendering tool. Appendix B provides a general description of all the relevant tools mentioned throughout the Technical Note. The description includes references to the homepage of each tool manufacturer.

2 Categories of Tools and Corresponding Requirements

2.1 Design and Engineering

The category Design and Engineering refers to the Computer-Aided Design (CAD) tools. CAD tools are used to produce 2D drawings or 3D models.

Their main utility in a completion process is during the *Conversion Processing Cycle*, especially during the *Design Phase* but also be useful for the *Documented Technical Solution* in the *Offer Phase* to clarify the concept (**Niță 2009**).

2.2 Analysis and Simulation

Tools dedicated to Analysis and Simulation are called Computer-Aided Engineering (CAE) tools. CAE tools allow stress calculations or mechanical simulations.

Their main contribution inside the completion process chain is within the *Design Phase* of the *Conversion Processing Cycle* (Niță 2009). The CAE tools are essential in a Completion Center due to the fact that stress calculations play a key role in certifying the design.

2.3 Data Management

All data produced by the Completion Center must be archived and managed. Factors like accessibility or controllability are vital. Tools able to respond to these requirements are called Product Data Management (PDM) or Simulation Data Management (SDM) when the stored data are the result of CAE tools.

The data management tools are important due to the fact that their use is required along the entire process chain of cabin conversion. The use of a qualified tool allows considerable time reduction during the design /redesign process.

Moreover, after product delivery, an aeronautical engineering company must ensure customer support services throughout the entire life of the respective product. Accordingly, PDM tools

usually include software called Product Lifecycle Management (PLM) with the capability to manage the entire lifecycle of a product from its conception, through design and manufacture, to service and disposal.

There are as many definitions of PLM and its derivatives as there are players in the world of product development, processes and project management. The PDM concept appeared before PLM.

The fundamental concepts of PLM are (CIMdata 2010):

- 1. Universal, secure, managed access and use of product definition information
- 2. Maintaining the integrity of that product definition and related information throughout the life of the product or plant
- 3. Managing and maintaining business processes used to create, manage, disseminate, share and use the information.

The main difference between PDM and PLM resides in more developed Project Management capabilities for PLM tools, while PDM tools are focused on technical data management, coming from design office (ECP 2010).

2.4 Resources Management

The tools serving the Resources Management are called Enterprise Resource Planning (ERP). ERP is an integrated computer-based system used to manage internal and external resources including tangible assets, financial, material and human resources.

The advantages of adopting an ERP tool are (Beguigneau 2003):

- Reduce number of databases,
- Annulment of tasks related to information transmission,
- Enlarge the process overview, allowing to:
 - o reconsider and optimize all processes,
 - o make optimized management choices,
 - o increase transparency, traceability,
 - o optimize trades.

ERP can also include other modules like PLM or Customer Relationship Management (CRM).

The features and the configurations of these tools are adaptable to best fit to the enterprise. However, for a company like a Completion Center, an IT Service recommends the two following tools (Voigt 2010a):

- Sage ERP X3 Premium Edition
- SAP Business Suite

Two other major ERP tools are:

- Microsoft Dynamics
- Oracle E-Business Suite

3 Evaluation of Relevant Commercial Tools

3.1 Evaluation Criteria

3.1.1 Design and Engineering

Usually the work of a Completion Center is required late in the aircraft life. This is the reason why, due to the long aircraft lifetime, data can be very old and not compatible with the standards at the time of the cabin upgrade / conversion.

Additionally the CAD software of a Completion Center must be compatible with other necessary software (e.g. CAE for stress calculation) and with the data format from the manufacturer.

The quality of a CAD tool can be evaluated after the following criteria:

- The compatibility with other types of software (for simulation, for data management)
- Compatibility with other CAD software
- Compatibility with old/future versions
- 3D capabilities
- Rendering
- Operability

Currently *CATIA* is already established in aeronautical industry as the most common and reliable CAD software. Thus the only aspect that would be at this stage interesting to analyze in comparison to other similar tools is the rendering capability. Rendering has a special significance in cabin refurbishing activities. A close cooperation with the customer is required in order to understand the requirements. Tools allowing rendering and 3D visualization play a key role during the negotiation phases allowing time reduction in defining the preliminary design solutions. Comparison criteria are:

- Compatibility with files from *CATIA* (current and future versions)
- Operability
- Duration of a medium difficult task
- Necessary computer power
- Ongoing modification possibility
- 3D visualization (with special equipment)

3.1.2 Analysis and Simulation

In the view of a Completion Center, the CAE applications must be considered, first of all due to the increased importance of simulation throughout the certification process.

The major representatives of this category are: MSC Software (*Patran, Nastran, Adams* etc), ANSYS (*FLUENT*, etc) and SIMULIA (*Abaqus*) (see Appendix B).

The CAE tools can be evaluated after the following criteria:

- Compatibility with the CAD software CATIA (current and future versions)
- Operability
- Functionalities
- Calculation time

According to an IT Service (**Voigt 2010a**), in the specific domain of FEM calculation, engineers tend to use the program to which they are familiar with. Moreover there is a huge variety of packages from each editor, that may include or not, the nonlinear analysis, post/pre processing, dynamics and motion, and other capabilities.

The choice of CAE tools is subjective: the feedback of the engineering office's (i.e. the future Completion Center) personnel using them would be the most legitimate criteria (**Voigt 2010a**).

3.1.3 Data Management

For reasons of traceability and collaboration, product's data must be strictly managed and archived. The challenges of these specialized applications are to let authorized people to access useful data, in the most easily way and without disturbing other users.

Moreover data from CAE tools need a special implementation in order to make the simulations repeatable (the hundreds of GB from the simulation cannot be stored for a long time).

Comparison criteria are:

- Database operability
- Access management for multi work
- Access management for suppliers
- SDM capabilities
- PLM capabilities (see Chapter 2.3)
- Expected expenses

3.1.4 Resources Management

All solutions for Resources Management are adaptable to best fit to the company where they are deployed. This is the reason why the efficiency of the proposed modules can vary. In order to make the best selection, the performance of each tool must be tested by someone with a precise understanding of how the company works and what the company needs, or by someone having an important experience in software evaluation.

This report proposes a list of functions and particularities, which can assist the Completion Center activities. These functionalities, however, have not been tested. The study covers the following tools:

- Sage ERP X3 Premium Edition
- SAP Business Suite
- Microsoft Dynamics
- Oracle E-Business Suite

3.2 Evaluation Method

To allow easy comparison of the selected tools below, the following notation system is used:

- 0 the function is not present or really disappointing
- 1 the function is basically performed
- 2 the tool is very capable
- 3 best performance met

3.2.1 Design and Engineering

Table 3.1 Evaluation of CAD Tools

Table of Evaluation of CAB 1	-
Tool	Evaluation
CATIA V5	Compatibility with CATIA –current and future versions:
Editor: Dassault Systèmes (DS)	Able to read all CATIA files created with previous and current
	release.
	Grading: 2
	Operability:
	Very familiar for most of aeronautics engineers.
	Grading: 2
	Duration of a medium difficult task:
	Depending on the experience of the engineers
	Grading: 1
	Necessary computer power:
	Possibility to distribute the rendering task to many computers
	

through the network. (CATIA Rendering Secrets 2008)

Grading: 1

Ongoing modification possibility:
It depends on the computer power.

Grading: 0

Real time rendering:

CATIA V5 Photostudio is for frozen rendering only.

Grading: 0

Compatibility with CATIA -current and future versions:

Trough .igs, .stp files or some complementary modules as

CATIA V5 3D to RHINO V4 by Datakit.

Grading: 2 Operability:

"So easy to learn and use that you can focus on design and visualization without being distracted by the software." (Rhinoceros 2007)

Grading: 2

Duration of a medium difficult task:

Grading: 2

Necessary computer power:

"Fast, even on an ordinary laptop computer. No special hardware is needed." (Rhinoceros 2007)

Grading: 2

Ongoing modification possibility:

Depends of the computer power.

Grading: 0

Real time rendering:

Not on current version (V4). Version V5 (under development) has real time rendering capabilities.

Grading: 0

Compatibility with CATIA -current and future versions:

"Catia® V4 and V5, are now included with Showcase 2011 at no additional cost." (Autodesk 2010a)

Grading: 2

Operability:

"intuitive user interface." (Autodesk 2010a)

"No software expertise needed." (Autodesk 2010b)

Gradina: 2

Duration of a medium difficult task:

"Applying materials is so easy even a newcomer to visualization software can make 3D models look photoreal in just a few mouse-clicks". (Autodesk 2010b)

Grading: 3

Necessary computer power:

"Minimum/Laptop

- $\bullet \ 2.4 \ GHz \ Intel @ \ or \ equivalent \ AMD @ \ processor \\$
- 2 GB system RAM
- \bullet Certified NVIDIA® or ATITM graphics card with at least 512 MB graphics memory"

(Autodesk 2010a)

Grading: 2

Ongoing modification possibility:

"Save multiple design variations ... means you can switch between versions during presentations at the click of a mouse." (Autodesk 2010b)

Grading: 2

Showcase 2011 Editor: Autodesk

Rhinoceros V4

Editor: McNeel

Modules to extend rendering

capabilities: Brazil or VRay

Real time rendering:
"Choose between simple background images or 3D environment that completely surround your model and enable you to move your creation around in a convincing and complementary setting." (Autodesk 2010b)
Grading: 2

 Table 3.2
 Summary of CAD Tools Evaluation

	CATIA V5	Rhinoceros	Showcase
Criteria for the evaluation of the Tools for Visualization	DS	McNeel	Autodesk
Compatibility with CATIA -current and future versions	2	2	2
Operability	2	2	2
Duration of a medium difficult task	1	2	3
Necessary computer power	1	2	2
Ongoing modification possibility	0	0	2
Real time rendering	0	0	2
TOTAL	6	8	13

3.2.2 Data Management

Table 3.3	Evaluation of Data	a Management Tools

Tool	Evaluation
Innovator Editor: ARAS Particularity: This software is open source so every criterion could be corrected with the help of a programmer.	Compatibility with CATIA –current and future versions: "Pre-packaged connectors for the major MCAD and ECAD systems including CATIA, NX, Pro/ENGINEER, SolidWorks, Solid Edge, Innovator, AutoCAD, PADS, OrCad, and others" (Proe 2009) Grading: 2
	Database operability: Online access. Manages CAD documents and all different file types including PDF, Office, multimedia & images such as TIF and MPEG. (Proe 2009) Grading: 2
	Access management for multi work: "Secure simultaneous online access for global project teams and outsourced partners. User permissions limit visible information to a person's level of authorization." (Aras 2010a) Grading: 2
	Access management for suppliers: Grading: 2

SDM Capabilities:

No.

Grading: 0

PLM Capabilities:

Program management. (Aras 2010b)

Grading: 2

CMII Compliant:

CMII Certified with a 4-star rating. (out of 5 stars; best achievement so far has 4 star). (ICMHQ 2010)

Grading: 3

Others:

Open source software. Certified for *Windows* (Microsoft Gold Certified Partner). (**Aras 2010b**)

Grading: 3

Compatibility with CATIA -current and future versions:

Modules named Windchill Workgroup Manager for CATIA V5 and Windchill Workgroup Manager for CATIA V4 as well as other CAD majors. It will probably continue with future CATIA versions.

Grading: 2

Database operability:

"Web-based for easy enterprise-wide access, this PDM system supports geographically dispersed teams while managing critical processes such as change/configuration management and release to manufacturing" (PTC 2010)

Grading: 2

Access management for multi work:

Grading: 2

Access management for suppliers:

Module named Windchill Supplier Management.

Grading: 2

SDM Capabilities:

No

Grading: 0

PLM Capabilities:

Possible but not very capable (Voigt 2010b)

Grading: 1

CMII Compliant:

"Windchill was certified at one time but the CMIIcompliant functionality, as demonstrated, was never deployed so they were decertified." (Guess 2010)

Grading: 0

Compatibility with CATIA -current and future versions:

"Capture, manage and share CATIA V5 data".

Can also load and migrate CATIA V4 data to V5.

(Siemens 2010a)

Grading: 2

Database operability:

Windchill Editor: PTC

Teamcenter
Editor: SIEMENS

Can classify and quickly retrieve existing parts for re-use. Is Microsoft Office compatible.

According to Ms. Voigt the Web client does not have good performance. (Voigt 2010a)

Grading: 1

Access management for multi work:

"Secure and scalable distributed team environment" (Siemens 2010b)

No temporary access. (Voigt 2010b)

Grading: 1

Access management for suppliers:

"Teamcenter automates the process of supplier integration and manages supply chain design and process data at a granular level". (Siemens 2010c)

But according to Ms. Voigt, the suppliers have to buy the license or use the very limited Webclient. (**Voigt 2010a**) Grading: **1**

SDM Capabilities:

According to CPDA (Collaborative Product Development Associates, Design/Simulation Council of industry analyst firm) report:

"No other solution scored higher than Teamcenter in 24 of 27 subcategories".

Other vendors where ANSYS, SIMULIA, MSC.Software and Altair.

(Siemens 2010d)

Grading: 3

PLM Capabilities:

"Teamcenter is the world's most widely deployed PLM system, backed by Siemens PLM Software's leadership in delivery" (Siemens 2010e)

and they have a package dedicated to aerospace industry.

Grading: 2

CMII Compliant:

CMII Certified with achieved a 3-star rating (out of 5 stars; best achievement so far has 4 stars).

(ICMHQ 2010)

Grading: 2

Compatibility with CATIA -current and future versions:

Only works with CATIA V5 R18 or later.

Grading: 0

Database operability:

Trough a web connection.

Grading: 2

Access management for multi work:

No temporary access. (Voigt 2010b)

Grading: 1

Access management for suppliers:

No temporary access. (Voigt 2010b)

Grading: 1

SDM Capabilities:

No.

ENOVIA

Editor: Dassault Systèmes

Grading: 0

PLM Capabilities:

"As world leader in 3D and Product Lifecycle Management (PLM) solutions, the Dassault Systèmes group brings value to more than 90,000 customers in 80 countries." (ENOVIA 2010)

Grading: 2

CMII Compliant:

"ENOVIA started the assessment process several years ago but never completed the required upgrades." (Guess 2010)

Grading: 0

Compatibility with CATIA –current and future versions:

No need to be directly compatible with *CATIA* but could be (see "*Other*" section below).

Grading: 0

Database operability:

"The repository can be hosted on a dedicated server, distributed across external resources such as file servers, or hosted on a desktop machine. Data in the repository consists of folders, sub-folders, and other data objects that are organized in a navigation tree to fit your particular needs." (Ozen 2009)

Grading: 2

Access management for multi work:

"Access to data objects in EKM can be controlled by setting permissions through configuration management policies (checkout/check-in) that are applied at the object-level." (Ozen 2009)

Grading: 2

Access management for suppliers:

There is no dedicated module for sharing data with the supplier. But data managed by *EKM* are results from simulation and are not necessary for suppliers.

Grading: 0

SDM Capabilities:

Dedicated SDM tool.

Grading: 3

PLM Capabilities:

No

Grading: 0

CMII Compliant:

No

Grading: 0

Others:

"EKM also supports data handling of other ANSYS products, in-house codes, and non-ANSYS tools." (Ozen 2009)

Grading: 1

Compatibility with CATIA -current and future versions:

No need to be directly compatible with CATIA.

EMK Editor

Editor: ANSYS

SimManager Editor: MSC Software Grading: 0

Database operability:

"Intelligent search and retrieval" (SimManager 2010)

Grading: 2

Access management for multi work:

"Can support thousands of users running hundreds of simulations per day across globally distributed working environments." (SimManager 2010)

Grading: 2

Access management for suppliers:

There is no dedicated module for sharing data with the supplier. But data managed by *SimManager* are results from simulation and are not necessary for suppliers.

Grading: 0

SDM Capabilities:

"As the world's proven and scalable solution for enterprise simulation management, SimManager accelerates simulation, makes results more reliable, and allows engineers to simulate more in order to develop truly innovative products." (SimManager 2010)

Grading: 3

PLM Capabilities:

No

Grading: 0

CMII Compliant:

No

Grading: 0

Others:

"Integrated access to SimManager from MSC applications including SimXpert, SimDesigner, Patran, ADAMS, and EASY5. Compatibility with any other CAE application through web-browser interface, including ANSYS, Abaqus, Hyperworks, Matlab and other popular tools". (SimManager 2010)

Grading: 1

Compatibility with CATIA -current and future versions:

"SIMULIA delivers a scalable portfolio of Realistic Simulation solutions including the CATIA Analysis applications(...)".(SIMULIA 2010a)

Grading: 1

Database operability:

"The simulation processes and resulting data are fully searchable and the form-based interface makes it easy to share simulation details—such as simulation properties, parameters, execution status, and history of activities—and launch reviews of simulation results to team members and managers for collaborative, rapid decision making." (SIMULIA 2010b)

Grading: 2

Access management for multi work:

Grading: 2

SIMULIA SLM

Editor: Dassault Systèmes

Access management for suppliers:

"Combined with ENOVIA technology, our Scenario Definition product enables you to access current CAD or CAE models, define simulation scenarios, manage simulation data and results, integrate third-party or inhouse methods, and collaborate on performance-based decision making." (SIMULIA 2010c)

Grading: 1

SDM Capabilities:

"The simulation processes and resulting data are fully searchable" (SIMULIA 2010b)

Grading: 3

PLM Capabilities:

Grading: 0

CMII Compliant:

Grading: 0

Others:

"SIMULIA SLM also works with simulation authoring applications developed by SIMULIA, Dassault Systèmes, third parties, and customers via a Connectors Framework. (...) Connectors are currently [Jan. 16th, 2008] available for Abaqus Unified FEA, CATIA, and a variety of third-party applications such as Nastran, HyperMesh, AcuSolve, and STAR-CD. Customers can also easily configure Connectors to their specific applications." (SIMULIA 2008)

Grading: 1

The table below summarizes the evaluation:

Table 3.4 Summary of CAD Tools Evaluation

Criteria	Innovator	Windchill	Teamcenter	ENOVIA	EKM	SimManager	SIMULIA SLM
	Aras	PTC	SIEMENS	DS	ANSYS	MSC.Software	DS
Compatibility with CATIA	2	2	2	0	0	0	1
Database operability	2	2	1	2	2	2	2
Access management for multi work	2	2	1	1	2	2	2
Access management for suppliers	2	2	1	1	0	0	1
SDM capabilities	0	0	3	0	3	3	3
PLM capabilities	2	1	2	2	0	0	0
CMII compliant	3	0	2	0	0	0	0
Others	3	0	0	0	1	1	1
TOTAL:	16	9	12	6	8	8	10

3.2.3 Resources Management

Table 3.5	Evaluation of Resources Management Tools
-----------	--

Table 3.5 Evaluation of Resour	rces Management Tools
Tool	Description
0 555 40 5 5 6	PDA Applications
Sage ERP X3 Premium Edition	Access with a simple browser. Travelling data is encrypted.
-40 countries and 150,000 users worldwide	Complete integration with Microsoft Office. Can export and manipulate data in Office standard format.
-Sage Group plc : 6.2 million	Allows access to certain information for partners.
customers and more than 25 years of experience.	Up to 1 500 users at the same time.
	Customer Relationship Management module.
	Adapts to the current IT environment.
	Users can continue to work normally during installation of the new system.
	Easy to activate new functions and to connect new users to the system.
	Constant software improvements via secure update procedure.
	8 international legislations embedded (China, France, Germany, Italy, Portugal, Spain, United Kingdom, USA)
	Module for human capital development strategy.
	Automatic reading of documents (For example to process bills)
SAP Business Suite	Supplier and Customer Relationship Management modules.
SAP was created in 1972 and has	Product Lifecycle Management module.
clients in more than 120 countries. Used by Airbus.	Human Capital Management module with Talent management function.
	Contains a module dedicated to Travel Management (Examine the travel planning, helps expedite the change process, provides a web application for travelers with reporting dashboard).
	Supply Chain Management module.
	Unified approach to total quality management.
	Enterprise asset management function.
Oracle E-Business Suite	Customer Relationship Management (CRM) module (which has more than 50 CRM-specific applications).
World's largest enterprise software company.	Email Center which is a comprehensive e-mail response management system (classifying incoming e-mails and routing them to qualified agents, and by automatically suggesting one or more responses).
	Travel & Expense Management module.
	Human Capital Management module with integrated talent
	1

management (applications iRecruitment, iLearning...).

Project Collaboration module to provide real-time access to information for answering to project-based questions, such as:

- What tasks, issues and changes are assigned to me?
- What are the priorities and their due dates?
- When must I communicate progress on my work?
- Where can I access documents I require for my work?

iSupplier Portal that structures all supplier communication through a secure internet-based portal.

Supply Chain Management module.

No information about the integration to the current environment. Grading: **0**

Able to connect to another ERP solution (Headquarters).

Allows employees access or update data relevant to them through the web portal.

Supply Chain Management module.

Customer Relationship Management module.

Complete integration with Microsoft Office.

Can be hosted by Microsoft or a Microsoft Certified Partner.

Customization allowed in C++ or C#.

Why is it better than Oracle application?

Offers a higher return on investment (ROI) and lower overall costs than other major competitive offerings.

(Microsoft 2010a)

Why is it better than Sage solution?

- Better integration with other Microsoft products and thirdparty product.
- 10 years of support

(Microsoft 2010b)

Why is it better than SAP solution?

- In a 2007 analysis that compared the impact of enterprise software applications on people's productivity, Microsoft Dynamics users on average scored Microsoft Dynamics 18 per cent higher than SAP users scored SAP applications.
- Offers a higher return on investment (ROI) and lower overall costs than other major competitive offerings.

(Microsoft 2010c)

Only compatible with *Microsoft SQL Server* or *Windows Server*. Grading: **0**

Microsoft Dynamics

More than 20 years of experience

4 Selection of the Best-Rated Tools for the Use within a Completion Center

4.1 Evaluation Results

For the strict domain of *Engineering Design* the best CAD tool is *CATIA*. For its large panel of modules, its interface, its precision, its longevity and its orientation to aeronautic industry *CATIA* is the optimum choice for a Completion Center. The strongest argument is the wide use in the aeronautical industry and the accumulated experience in using this tool. The currently most used version (*CATIA V5*) is, however, weaker with respect to the rendering capability. For this task, the best rated tool is *Showcase 2011*. Design visualization is especially important for a Completion Center, during the Offer phase. Still, it must be noted that *CATIA V6* has progressed in the rendering task and that *Rhinoceros V5* will be soon commercialized with real-time rendering capabilities.

After the evaluation of the tools having *Data Management* capabilities, it appears that the two best software are *Teamcenter* and *Innovator*. It appears however that *Teamcenter*'s Webclient is not very capable. The suppliers could not access data through a simple web-interface: instead they would have to have their own Teamcenter license (Voigt 2010b). On the other side *Innovator* has weaknesses in SDM capabilities. These can be, however, easily overcome by adjoining dedicated software like *SimManager* or by adding this functionality to the program, as *Innovator* is an open source program.

The *ERP* tools are more difficult to compare. All the tools analyzed here provide almost the same functions. Only a test can show how the functions are accomplished and how easy it is to use them. Moreover, if the future Completion Center has not yet a solid server system, the argument about the compatibility with Microsoft server or with Oracle Database is not reliable at this moment. In the end, the price, the availability and efficiency of the support service as well as a test of the software can best decide which is the most suitable for a Completion Center. In this report the two best candidates found are *Sage ERP X3 Premium Edition*, for its PDA Applications and its function of Automatic reading of documents, and *Microsoft Dynamics*, which propose the possibility to customize oneself the software in C++ or C#.

4.2 Proposal of a Range of Tools

Two solutions are exposed here: one that fulfills all the functions required within a Completion Center most satisfactorily and one that contains selected tools used by Airbus. (Dassault 2009 and SAP 2010)

Table 4.1 Proposal of a Range of Tools

	Solution n°1	Solution n°2
Design and Engineering	CATIA + Showcase 2011	CATIA
Analysis and Simulation	Patran + Nastran	Patran+Nastran
Data Management	Innovator + SimManager	ENOVIA + SIMULIA SLM
Resources Management	Sage ERP X3 Premium Edition	SAP

The combination Patran + Nastran has been chosen due to its wide use in 2008 in the engineering offices today.

Due to the size of the Airbus Group compared to the size of an engineering office, the second solution is as efficient as the first one. The main reason is the observation that the tools which fit the needs of big companies are rarely the tools which best fit the requirements of medium enterprises.

5 Case Study – Special Tools

5.1 Digital Mock-up and Rendering

This section presents selected tools used to create and exploit the digital mock-up.

5.1.1 3D-Scanners

Aircraft manufacturers have to deliver (directly or through the airline) the necessary technical documents (layouts) to the Completion Center in charge of the refurbishing. **AIE 2010** states that in the end the Completion Center receives the CAD data based on an agreement between the Completion Center (or the airline) and the aircraft manufacturer. The capability of digitalizing the aircraft would represent in this case additional information useful especially in the preliminary phases of the refurbishing project.

Today 3D scanners exist and their precision of 0,05 mm is often enough. Some devices are even able to capture the surface colors.

Examples of products using laser technology:

- ZScanner 800 by ZCorporation
- REVscan by Creaform (for REVerse engineering)
- MAXscan by Creaform (for large parts)

Table 5.1 describes the technical capabilities in each case:

 Table 5.1
 Portable Laser Scanners Description

	ZScanner 800	REVscan	MAXscan	
Weight	1,25 kg	980g	1,27 kg	
Dimensions	171 x 260 x 216 mm	160 x 260 x 210 mm	172 x 260 x 216 mm	
Measurement	25 000 measures/s	18 000 measures/s	18 000 measures/s	
Laser Class	II (eye safe)	II (eye safe)	II (eye safe)	
Resolution	0,05 mm (X, Y, Z axis)	0,1 mm (Z axis)	0,1 mm (X, Y, Z axis)	
Accuracy	Up to 40 µm	Up to 50 µm	Up to 50 µm	
ISO	20 μm + 0,1 L/1 000	20 μm + 200 μm/m	20 μm + 25 μm/m	
Outputs format	.dae, .fbx, .ma, .obj, .ply, .stl, .txt, .wrl, .x3d, .x3dz, .zpr	.dae, .fbx, .ma, .obj, .ply, .stl, .txt, .wrl , .x3d, .x3dz, .zpr	.dae, .fbx, .ma, .obj, .ply, .stl, .txt, .wrl , .x3d, .x3dz, .zpr	
Compatibility with CATIA V5	Yes. (.wrl is a CATIA V5 compatible format)	Yes. HSM (Handyscan Scanning Module for CATIA V5) available from Creaform	Scanning Module for	

The main inconveniences are:

- The necessary time for the process
- It scans only what it sees (unlike a medical MRI)
- The result is a single part and not an assembly.

Another type of technology is based on optical measurement. Compared to laser technology it is globally performing better, but only under specific conditions. Some characteristics of the 3D-Digitizer ATOS II (middle class) designed by GOM (Gesellschaft für Optische Messtechnik) are quickly compared below to the MAXscan:

- The measurement capability for ATOS II is 1 400 000 measures/s. It is faster than the MAXscan (with only 18 000 measures/s) but it is able to scan only up to 3,2 m² in 1 second and afterwards it is required to move the device which is much heavier: 5,2 kg for ATOS II and only 1,27 kg for MAXscan. With MAXscan the scan is continuous.
- The accuracy of the ATOS II is better but the device must be at least at 0,73 cm far from the target, so the point spacing is at least 0,12 mm (while this value is 0,1 mm for the MAXscan).
- The cable of the ATOS is 30 m long but the MAXscan does not need any cable (during the measurement).

To conclude, 3D scanning fits better today for scanning single parts and not a complete cabin. It is used for reverse engineering (old designs without 3D models), aerodynamics or stress analysis (3D scanning of original models for finite element analysis), maintenance (damage assessment) and control by companies such as Boeing, Pratt & Whitney and Rolls Royce (cf. www.creaform3d.com/en/applications-industries/aerospace.aspx). However these devices can also be used for single parts design activities and help include an existing component (trolley, cutlery, lamp...) into a digital mock up.

5.1.2 Virtual Reality

This paragraph investigates the possibility of using a program dedicated to virtual reality representations. Virtual reality means reproducing a real time rendering, with enough accuracy and quality, and visualizing it in 3D through a special device (e.g. 3D glasses).

The company *Serious Factory* has developed a tool for business jets (in contract with a company which today have the exclusivity for using this tool for business jets, there is no restriction for commercial aircrafts) which complies with these functions. It must be noted that the compatibility with the CAD software *CATIA* is not complete and the "importation of

the model made with *CATIA V5* can be made through many converters" (**Serious Factory 2010a**), that means a long work, processed by a dedicated team (rather subcontracted).

Serious Factory 2010b provides examples of movies obtained with this tool. The results of the aircraft cabin model presented have not the best quality. This is due to the fact that the cabin rendering is done in real time. Another result presented in the movies with the *Fluence* (a car designed by Renault) has better quality renderings, but the film is recorded and not produced in real time. Nevertheless *Serious Factory* has new versions under development that promise to improve these aspects.

5.2 Language Conversion

Producing technical documents in different languages can be a requirement for a Completion Center, especially if the Completion Center subcontracts part of the work in other countries. In this case it is essential that all the terminology is translated correctly. Translation software can help but only a human translator with a solid understanding of the specific field can provide reliable solutions for a technical translation.

Nevertheless some software enable the reuse of previously created translations.

There are translation software available, with specific aviation industry dictionaries and the possibility of customizing an own dictionary:

- Systran Premium Translator (bi-directional with English)(Between \$800 and \$1000) (Systran 2010)
- Translution Pro (around \$100 per year) (**Translution 2010**)

The translation can also be subcontracted to specialized organizations as:

- Universe (**Universe 2010**)
- Trusted Translation (**Trusted 2010**)

5.3 Technical Documentation

The aim of this paragraph is to propose a tool that can help to produce technical documents that fit with customer's specifications.

An international specification for technical publications, utilizing a Common Source Database is available: the S1000D.

5.3.1 Origin of the Specification S1000D

The concept of this specification was originated in the early 1980s as an aerospace standard within the Aerospace and Defence Industries of Europe (ASD) formerly known as AECMA.

At that time, most civil airline projects were being documented in accordance with specification ATA 100 with military projects following various national specifications. With the development of information technology, the AECMA Customer and Product Support Committee established a Documentation Working Group (DWG), having the task to report on current documentation practices and to recommend a unified method of documentation for air vehicle projects. The DWG recognized that the only internationally accepted specification in the aerospace field was ATA 100.

It was therefore decided to attempt to harmonize civil and military documentation using ATA 100 as a source document. The S1000D Steering Committee, which now has the full responsibility of maintaining the specification, includes members from military and industry from various countries.

(S1000D 2010a)

5.3.2 Objectives of the Specification S1000D

The development of the S1000D is organized around the following objectives (**Tirème 2010**):

- Reducing costs
- More economical organization for logistics
- Definition of common rules for all participants on a same project
- Improving Interoperability
- Improving the clarity of content and reduction of translation costs by using Simplified English (SE), standard also supported by the ASD.

The most common benefits are (S1000Db):

- Ease of data exchange, smaller, SGML/XML based files structures
- Non-proprietary, based on open standards
- Can be linked with source data

- Re-use of data
- Reduction in update costs
- Defined Document Structures, allow authoring structure to be defined within programs
- Lower document distribution costs, multiple methods of delivery available

5.3.3 Tools Using the Specification S1000D

The S1000D only define the structure of the Data Modules (DM) which contain various information (produced in SGML or XML). Programs using the S1000D have to produce and manage the Common Source Database which is a "store" for the containment and management of DM.

Following software use the S1000D to produce technical publications:

- Siemens Teamcenter
- Adobe Framemaker
- PTC Arbortext

A solution to produce these documents can also to subcontract this work. For example the company CDG (Continental DataGraphics Limited) produces technical publications with the specification S1000D.

5.4 Configuration Management

Configuration management (CM) serves to ensure that configurations conform to their requirements. Configuration management was introduced in the 1960s to resolve the inability of defense contractors to build a 2nd product identical to the prototype. The Institute of Configuration Management was formed in 1984 and in 1988 the CM process was renamed Certification Management II (CMII). It was adopted for the first time in the aeronautical industry in 1997.

Today CMII answers the question, how the processes of a business must be organized and which rules are necessary, so that the fewest possible mistakes, rework and unnecessary activities are avoided.

In order for a company to obtain the CMII certification, it needs to prove its efficiency and minimize re-work. In other words, the company must be better, faster and more cost-effectively than the competition.

In Germany GfKM (Gesellschaft für KonfigurationsManagement mbH) is since 1999 the European partner of the CMII Research Institute of Configuration Management and carries out CMII courses and certifications within Europe. The courses abstracts can be consulted on GfKM main page (**GfKM 2010a**).

5.4.1 People Certification

Individuals can run through 5 certification levels - from CMIIB (Basics) until CMIIP (Professional) certification. Those internationally acknowledged certifications are non-transferable and are linked to individual persons. They provide evidence about the individuals' skill level regarding Configuration Management and CMII.

The first four levels – from CMII Basics until CMII Advanced – are rewarded with a certificate that has a permanent effectiveness. It is only required to assist to the corresponding courses – from 1 until 8 and the course 13 dedicated to software (see Figure X). The last level – CMII Professional – requires the completion of the course 16, as well as to publish a CMII paper and to attend CMII conference. This level also needs to be refreshed every 3 years by the attending course 9 and a CMII Conference or by presenting or publishing CMII-related paper.

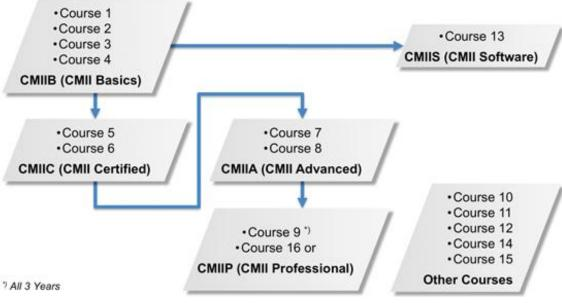


Fig. 5.1 CMII Certification Levels (GfKM 2010b)

5.4.2 Tools Certification

To make tool selection easier there are CMII-certified software tools which contain CMII functionality "out of the box" and therefore greatly reduce the customization expense. CMII-certified software tools in general must be capable of automating CMII principles within the tool. Depending on the amount of CMII functionality that the tool contains, it receives one or more "stars", up to a maximum of 5.

 Table 5.2
 Rating Scale for CMII Compliant Tools

5-Star Rating Scale for CMII Compliant Tools						
1	2	3	4	5	Criteria	
*					The tool provides the mandatory elements of functionality required for CMII certification.	
	*				The tool provides at least 25% of the remaining elements of desired functionality.	
		*			The tool provides at least 50% of the remaining elements of desired functionality.	
			*		The tool provides at least 75% of the remaining elements of desired functionality.	
				*	The tool provides 100% of the remaining elements of desired functionality.	

The detailed requirements (catalogue of criteria) of the software tools can be found in the document **GfKM 2010c**.

5.5 Outsourced Work

This paragraph aims to summarize the main implications of the decision to subcontract part of the work inside a Completion Center. The different tasks that can be outsourced by a Completion Center conducting only the engineering work are:

- Work embodiment in the aircraft subject to conversion,
- 2D or 3D rendering,
- Technical documents elaboration, according to international standards,
- Translation of the documents in different languages,
- Customization of the tools,
- Training programs for employees (e.g. in Configuration Management).

The main advantages of such a decision are:

- The work is performed by specialists.
- Additional permanent work force is spared and made available for other tasks.
- Specialized tools are not required.

Some disadvantages are listed below:

- Necessity to build an interface for information sharing (with the involved risks)
- Necessity to constantly control the work regarding all aspects like time or costs.
- Necessity to provide input information and constant support.

6 Summary and Conclusions

This report analyses the main categories of tools required inside a Completion Center and evaluates the best candidates found for each category. Chapter 2 describes each category. Chapter 3 delivers a more detailed description of each suitable candidate and compares the capabilities of each tool within the same category. Chapter 4 lists the two best solutions found. Chapter 5 continues with an overview of some complementary functions which can be outsourced or performed in-house with the help of dedicated tools.

A very important criterion that was not included in our analysis is the price of every solution. The reason is that the prices highly depend on the number of licenses or on the degree of customization, and is mainly the result of a negotiation.

The sources of information used to evaluate the tools may be to a certain extent subjective, as each tool editor aims to sell its product, by especially underlining in their release notes the advantages of using their tool, rather than being objective about it. Such release notes often lack precision, consequently making room for interpretations. This is especially valid when it comes to judging compatibility problems. A correct evaluation can be performed only by testing each tool. The results of this report can be therefore seen as a primary filtration, delivering best candidates for a more detailed evaluation. At this stage, the detailed evaluation for each category of tools should be performed by a specialized user from an engineering office (i.e. future Completion Center), very familiar to the requirements for the respective tool category, together with an IT specialist.

Under these conditions, this report concludes in Chapter 5 that the following solution is the most suitable for the use within a Completion Center:

- CAD tasks performed with *CATIA* and then exported to *Showcase 2011* for the in-house rendering.
- Analysis and Simulation tasks with *Patran* meshing of the *CATIA* model and analysis setup for the solver *Nastran*.
- Data Management managed by *Innovator* but linked to *SimManager* to manage the simulation data as well.
- Resources Management performed with Sage ERP X3 Premium Edition.

The functions analyzed in Chapter 6, such as writing technical documentation and translating them in different languages or the use of 3D scanners for certain parts, are not essential but can save time. Therefore they should be considered for the final selection of tools.

List of References

AIE 2010 HEATHTECNA; LUFTHANSA; Data for Cabin Refurbishing: Interview.

Aircraft Interiors Expo, Hamburg, 2010-05-19

ANSYS 2010 URL: http://www.ansys.com/assets/brochures/ekm-2.0-features-compa

rison.pdf (2010-06-23)

Aras 2010a URL: http://www.aras.com/solutions/program-management.aspx

(2010-06-16)

Aras 2010b URL:

http://www.aras.com/solutions/datasheets/ProgramManagement.pdf

(2010-06-16)

Autodesk 2009 URL: http://area.autodesk.com/showcase/images/audi_q708_12_09

(2010-06-16)

Autodesk 2010a AUTODESK: Autodesk Showcase 2011 Questions and Answers, 2010. -

URL: http://images.autodesk.com/emea_s_main/files /showcase_2011

_frequently_asked_questions_us.pdf (2010-06-14)

Autodesk 2010b URL: http://www.autodesk-showcase.com (2010-06-14)

ANSYS 2010 URL: http://www.ansys.com/assets/brochures/ekm-2.0-features-compa

rison.pdf (2010-06-23)

Beguigneau 2003 BEGUIGNEAU, Marc: L'ERP SAP R/3, Université d'Angers, Qualité &

Sûreté de Fonctionnement, 2003. - URL: http://www.univ-

angers.fr/docs/etudquassi/ERP.pdf (2010-06-14)

CATIA Rendering URL: ht

Secrets

URL: http://catiarender.blogspot.com/2008/01/71.html (2010-06-14)

CIMdata 2010 URL: http://www.cimdata.com/plm/definition.html (2010-06-14)

Dassault 2009 URL: http://www.3ds.com/company/news-media/press-releases-detail/

release/airbus-has-chosen-dassault-systemes-plm-for-new/single/2091/

?cHash=b4bb19864d (2010-06-16)

ECP 2010 URL: http://cao.etudes.ecp.fr/index.php?page=dummys.htm (2010-06-14)

ENOVIA 2010 URL: http://www.3ds.com/fileadmin/PRODUCTS/ENOVIA/PDF/brochures/enovia-V6-Brochure4-0908.pdf (2010-06-16)

GfKM 2010a URL: http://www.gfkm.de/index.php/en/courses/courseabstracts.html (2010-06-16)

GfKM 2010b URL: http://www.gfkm.de/index.php/en/certifications/certification levels/230-personenzertifizierungen.html (2010-06-16)

GFKM CMII EUROPE, CMII-400A: Requirements for Certification of Software Tools, Reviewed March 2010. - URL: http://www.gfkm.de/index.php/en/certifications/downloadsinfopool/ca tegory/5-certification-standards.html (2010-06-21)

Guess 2010 GUESS, Vince; CMII Research Institute: Email exchange. 2010-06-01.

ICMHQ 2010 URL: http://www.icmhq.com/configuration-management-tools.html (2010-06-16)

Microsoft 2010a URL: http://www.microsoft.com/dynamics/en/gb/compare-oracle.aspx (2010-06-16)

Microsoft 2010b URL: http://www.microsoft.com/dynamics/en/gb/compare-sage.aspx (2010-06-16)

Microsoft 2010c URL: http://www.microsoft.com/dynamics/en/gb/compare-sap.aspx (2010-06-16)

Microsoft 2010d URL: http://www.microsoft.com/dynamics/en/us/products.aspx (2010-06-21)

MPAVLOS 2010 URL: http://www.mpavlos.biz/index.php?am=5&id=5&bk=YWM9 MyZwcj0y (2010-06-16)

Niță 2009 Niță, Mihaela: *Identification of the Process Chain "Cabin Conversion"*. HAW Hamburg: Technical Note 1, 2009.

Ozen 2009 URL: http://www.ozeninc.com/downloads/ekm-overview.pdf (2010-

06-16)

Proe 2009 URL: http://www.proe.com/print_article.php?cpfeatureid=33758

(2010-06-14)

PTC 2010 URL: http://www.ptc.com/products/windchill/pdmlink (2010-06-16)

Rinoceros 2007 URL: http://www.rhino3d.com/features.htm (2010-06-14)

S1000Da URL: http://public.s1000d.org/Pages/Home.aspx (2010-06-16)

S1000Db URL: http://public.s1000d.org/Pages/Benefits.aspx (2010-06-16)

SAP 2010 URL: http://www.sap.com/solutions/business-suite/erp/corporate_

services/tm/index.epx (2010-06-16)

SAGE 2010 URL:

http://www.sageerpx3.com/files/Glob/plq_sage_erp_x3_global_en.pdf

(2010-06-24)

Serious Factory

2010a

SERIOUS FACTORY: 3D Rendering Tools: Phone Interview.

2010-06-04.

Serious Factory

2010b

URL: http://www.seriousfactory.com (2010-06-21)

Siemens 2010a URL: http://www.plm.automation.siemens.com/en_us/Images/14925

_tcm1023-79830.pdf (2010-06-16)

Siemens 2010b URL: http://www.plm.automation.siemens.com/en_us/products/

teamcenter/solutions_by_product/community_collaboration.shtml

(2010-06-16)

SimManager 2010 URL: http://www.mscsoftware.com/Submitted-Content/Resources//

ds_simmanager_a4_w.pdf (2010-06-16)

SIMULIA 2010a URL: http://www.3ds.com/products/simulia/overview/ (2010-06-16)

SIMULIA 2010b URL: http://www.simulia.com/products/sce.html (2010-06-16)

SIMULIA 2010c URL: http://www.simulia.com/products/slm.html (2010-06-16)

SIMULIA 2008 URL: http://www.simulia.com/news/pr_080116_DSS.html

(2010-06-16)

Siemens 2010c URL: http://www.plm.automation.siemens.com/en_us/products/

teamcenter/solutions by product/supplier relationship management.s

html (2010-06-16)

Siemens 2010d URL: http://www.plm.automation.siemens.com/en_us/about_us/news

room/press/press_release.cfm?Component=91580&ComponentTempl

ate=822 (2010-06-16)

Siemens 2010e URL: http://www.plm.automation.siemens.com/en_us/products/

teamcenter (2010-06-16)

Systran 2010 URL: http://www.systran.de (2010-06-16)

Tirème 2010 URL: http://www.tireme.fr/glossaire/SPEC-S1000D.html

(2010-06-16)

Translution 2010 URL: http://www.translution.com (2010-06-16)

Trusted 2010 URL: http://www.trustedtranslations.com (2010-06-16)

Universe 2010 URL: http://www.universetranslation.com (2010-06-16)

Voigt 2010a Voigt, Melanie: Tools used at CCO ELAN: Interview. Hamburg,

ELAN GmbH, 2010-04-21

Voigt 2010b VOIGT, Melanie; ELAN GmbH: Input data in *EXCEL*: Carisma

Appendix A

Rendering with Rhinoceros V4

Below four examples of rendering performed with the software Rhinoceros V4 and the complementary module Brazil are presented. Only trial versions were used with the standard material database. The computer used is a laptop having a dual core processor (Intel Core 2 Duo T7500 at 2.2 GHz), a classic/no-professional graphic card for laptop (GeForce M8600GT with 256 Mo of dedicated memory and 1280 MB of shared memory), 3 GB of RAM (DDR2 PC2-5300 at 667 MHz) and Windows 7 32-bit.




Fig. A1 Rendering with Rhino V4 - Brazil - Material: Glass




Fig. A2 Rendering with Rhino V4 - Brazil - Material: Porcelain




Fig. A3 Rendering with *Rhino V4 - Brazil -* Material: Orange Chrome without and with Glossiness




Fig. A4 Rendering with *Rhino V4 - Brazil -* 2nd Model Designed in *CATIA V5*

Appendix B

Summary of Tools' Descriptions

B.1 Design and Engineering Tools

CATIA

Editor: Dassault Systèmes

URL: http://www.3ds.com

Originally developed by the manufacturer Dassault for in-house use only and named *CATI* for *Conception Assisté Tridimensionnelle Interactive* in 1977, it was renamed *Computer-Aided Threedimensional Interactive Application* in 1981 to sell the software trough an exclusive distribution agreement with IBM. The V4 only runs on UNIX stations (AIX, HP-UX, IRIX, Solaris) and the V5, commercialized since 1999, also runs also on Microsoft Windows. The last version, V6, runs only on *Microsoft Windows*.

CATIA can be applied to a wide variety of industries, from aerospace, automotive, and industrial machinery, to electronics, shipbuilding, plant design, and consumer goods. The variety of specialized modules is the main advantage of this solution.

Rhinoceros

Editor: McNeel

URL: http://www.rhino3d.com

Rhinoceros is a stand-alone commercial 3D modeling tool very popular in industrial design, architecture, marine design, jewelery design, reverse engineering and multimedia and graphic design industries. *Rhinoceros* specializes in free-form non-uniform rational B-spline modeling. Plug-ins developed by McNeel include *Flamingo* (raytrace rendering), *Penguin* (non-photorealistic rendering), *Bongo* (animation), and *Brazil* (advanced rendering). Over 100 third-party plugins are also available.

Rhinoceros' popularity is based on its diversity, multi-disciplinary functions, low learning-curve, relatively low cost, and its ability to import and export over 30 file formats, which allows *Rhinoceros* to act as a 'converter' tool between programs in a design workflow.

The version 4.0 runs only on *Microsoft Windows* (2000, XP, Vista, 7) but *Rhino OSX* for *MAC OS X* systems is in development and *iRhino 3D* can be used to visualize a model on an iPhone, iPad or iPod touch (\$3.99, only for .3DM up to 50 MB files). The version 5.0, faster and with more capabilities than the 4.0, is also in development.



Fig. B1 Designed in *Rhinoceros* and Rendering with *Brazil* (MPAVLOS 2010)

Showcase

Editor: Autodesk

URL: http://www.autodesk.de

It is a 3D visualization software for real time rendering, able to transform digital prototypes into realistic imagery and immersive presentation. *Showcase 2011* allows to evaluate designs in context and to save alternative configurations. The extensive material and scene library allow quick modifications and the real time capabilities provide realistic imagery in 3D environments. The function Storyboard Timing allows programming a complete presentation with environment switching, alternative changes, behavioral triggering, or camera position changes when the function Movie Creation allows exporting the slides as movies or interactive Flash files. The Showcase 2011 software supports industry-standard 3D CAD formats, geometry tessellation, photorealistic materials, HDRI environments and lights.



Fig. B2 Rendering with Showcase 2011 (Autodesk 2009)

B.2 Analysis and Simulation Tools

Nastran

Editor: MSC.Software

URL: http://www.mscsoftware.com

The first version has been created 47 years ago under the name **NASA Str**uctural **An**alysis. Today it is commercialized in two versions: *MSC Nastran* for stress, dynamics, or vibration simulation and *MD Nastran* for multidiscipline analysis. In addition to all the capabilities of *MSC Nastran*, *MD Nastran* offers a complete set of nonlinear analysis capabilities in both implicit and explicit solution technology, thermal and exterior acoustics and also the coupling analysis between various disciplines such as thermal structural and fluid structure interaction.

Patran

Editor: MSC.Software

URL: http://www.mscsoftware.com

It is a pre/post-processing software for Finite Element Analysis (FEA), providing solid modeling, meshing, and analysis setup (loads, boundary conditions, etc.). *Patran* can works with MSC.Software's analysis solvers and third-party solvers like *Abaqus* and *ANSYS*.

Abaqus

Editor: Dassault Systèmes

URL: http://www.simulia.com/

Abaqus is a software package for FEA developed by HKS Inc. of Rhode Island, USA in 1978 and now marketed under the SIMULIA brand of Dassault Systèmes.

Abaqus refers today to:

• Abagus/Standard – solver for static and low-speed dynamic analysis.

- Abaqus/Explicit solver for high-speed, non-linear, brief transient dynamic events analysis.
- *Abaqus/CFD* solver which provides Computational Fluid Dynamics (CFD) capabilities.
- *Abaqus/CAE* pre/post-processing software to create, edit, monitor, diagnose, and visualize *Abaqus* analyses.
- Abaqus for CATIA V5 to bring Abaqus capabilities directly into the CATIA V5 environment.
- *Abaqus Multiphysics* to allow Coupled Eulerian Lagrangian, Hydrostatic-Fluid-Mechanical, Piezoelectric-Mechanical, Structural-Acoustic, Electrical-Thermal, Thermal-Mechanical, Thermal-Fluid-Mechanical and Structural-Pore Pressure calculations.

ANSYS

Editor: ANSYS

URL: http://www.ansys.com/

The company was founded in 1970 by Dr. John Swanson and was originally named Swanson Analysis Systems, Inc. Since 2000 it has acquired a number of companies, including ICEM CFD Engineering, CADOE, CFX, Century Dynamics, Harvard Thermal and Fluent, Inc. Today the products known under the generic name of ANSYS 12 are:

• Featured Products:

- ANSYS Mechanical solution for structural linear/nonlinear and dynamics analysis. It provides complete set of elements behavior, material models and equation solvers and allows thermal analysis and coupled-physics capabilities involving acoustic, piezoelectric, thermal-structural and thermal-electric analysis.
- o *ANSYS Structural* for pure structural simulations. It has nonlinear structural capabilities as well as all linear capabilities.
- O ANSYS Professional for structural mechanics: with linear structural and dynamics capability and nonlinear thermal capability, or with linear structural dynamics and thermal capability as well as a basic structural nonlinear capability.
- ANSYS DesignModeler provides tools for construction of geometry from the ground up or for preparing CAD models for an analysis.
- o *ANSYS SpaceClaim Direct Modeler (SCDM)* to manipulate CAD models from 3rd party systems as well as models directly build within *ANSYS SCDM* with all changes occurring in real time on the screen.

- ANSYS Meshing highly automated meshing environment for the use of mesh types like Tetrahedral, Hexahedral, Prismatic inflation layer, Hexahedral inflation layer, Hexahedral core, Body fitted Cartesian.
- o *ANSYS DesignXplorer* provides probabilistic parametric analysis to determine which parameters are really influencing the behavior of the system.
- ANSYS CFD provides access to both ANSYS FLUENT and ANSYS CFX
 capabilities.
- ANSYS CFX powerful CFD code: laminar to turbulent (including transition), incompressible to fully compressible, subsonic to trans- and supersonic, isothermal or with heat transfer by convection and/or radiation, non-reacting to combusting, stationary and/or rotating devices, single fluids and mixtures of fluids in one or more phases (incl. free surfaces).
- ANSYS FLUENT CDF solver, leader in the number of complex physical models
 offered for solution on unstructured meshes. It provides multiphase modeling,
 chemical reaction modeling (also in turbulent conditions), heat transfer, phase change
 and radiation analysis, acoustic analysis and has dynamic mesh capabilities.
- o *ANSYS CFD-Post* post-processor for ANSYS fluid dynamics products. It can generate images to illustrate the flow (including 3D images).
- o *ANSYS Explicit STR* explicit dynamics product that is fully integrated into a unified environment capable of incorporating a range of multiphysics solutions, including electrical, thermal, mechanical and CFD.
- ANSYS AUTODYN explicit analysis tool for modeling the nonlinear dynamics of solids, fluids, gas and their interaction.
- o ANSYS LS-DYNA explicit solver for relatively slow-speed impact-related analysis.
- o ANSYS EKM SDM tool (see Chapters 4.1.3 and 4.2.2).

• Pre-processing Tools:

- ANSYS ICEM CFD Complete meshing suite (advanced CAD/geometry readers and repair tools, highly tolerant of imperfect/over detailed CAD data, advanced mesh diagnostics, interactive and automated mesh editing, output to a wide variety of CFD and FEA solvers, and multi-physics post-processing tools,).
- ANSYS MeshMorpher can perform rapid modifications of an existing design. It allows four different transformations: Face Translation, Face Offset, Edge Translation, Edge Offset.
- o *TGrid* specialized preprocessor used to create unstructured tetrahedral and HexCore meshes for complex and very large surface meshes.

• Stand-alone Solvers:

ANSYS Multiphysics – solution for both multiphysics and single-physics analysis. It includes structural, thermal, fluid and both high- and low-frequency electromagnetic analysis. The product also includes solutions for both direct and sequentially coupled physics problems including direct coupled-field elements and the ANSYS Multi-field solver.

- ANSYS Rigid Dynamics add-on module that works directly with ANSYS Structural, ANSYS Mechanical, and ANSYS Multiphysics.
- o FLUENT for CATIA V5 brings fluid flow and heat transfer analysis into CATIA V5 environment.
- ANSYS POLYFLOW general purposed finite-element-based CFD software product for the analysis of polymer processing and glass forming, particularly well-known for its extensive library of viscoelastic fluid models.
- o ANSYS ICEM CFD Cart 3D high-fidelity inviscid analysis package for conceptual and preliminary aerodynamic design, successfully used in external flow aerodynamic simulations by the NASA.
- ANSYS Fatigue Analysis allows to perform stress analysis with more complex loads and materials than traditional tools.

• Specific Applications:

- ANSYS AQWA addresses the vast majority of analysis requirements associated with the hydrodynamic assessment of all types of offshore/marine structure.
- o ANSYS ASAS structural finite element system performing global structural assessment of most types of marine structures
- ANSYS Icepak CFD software based on ANSYS FLUENT for electronics thermal management.
- ANSYS TurboGrid provides mesh creation tailored specifically to the needs of bladed geometries (turbomachinery).
- o *ANSYS BladeModeler* used to design axial, mixed-flow and radial blade components in applications such as pumps, compressors, fans, blowers, turbines, expanders, turbochargers, inducers and others.
- ANSYS Vista TF turbomachinery tool that provides rapid initial analysis of rotating machinery before proceeding to more rigorous and detailed 3-D fluid flow simulations.
- ANSYS Airpak used to quickly and accurately model airflow, contaminants, and thermal comfort. It streamlines the application of ANSYS FLUENT to ventilation problems.
- O ANSYS Composite PrePost provides functionality for the analysis of layered composite structures. It allows users to identify the exact orientation of every layer of the composite and to create ply books.

B.3 Data Management Tools

Innovator

Editor: Aras

URL: http://www.aras.com

Innovator is a suite of open source business ready solutions for PLM, Enterprise Quality Management and Global Supplier Management. The software is developed on *Microsoft .NET* and certified for *Microsoft Windows Vista*, *Windows 7*, *Windows Server 2008 and Microsoft SQL Server 2005*. It relates all product information (mechanical, electrical, software, firmware, etc) in a single representation. Innovator delivers project portfolio visibility for phase-gate development processes by providing adapted functionality for both executives and team members. Aras solutions interoperate seamlessly and are designed to be run as either stand-alone enterprise applications or integrated with other ERP or PLM/PDM software to complement and extend existing systems.

Windchill

Editor: PTC

URL: http://www.ptc.com

Parametric Technology Corporation (PTC) was founded in 1985 and provides PLM, CAD, content management and dynamic publishing solutions to more than 50 000 companies worldwide (manufacturing, publishing, services, government and life sciences industries).

Windchill is an integrated suite of PLM applications. In the late 2008, PTC announced that Windchill had over 600,000 active maintenance paying seats.

Below a quick description of modules available in Windchill:

• Content and product data management

- Windchill PDMLink Manages and controls product information and processes through the product lifecycle.
- Windchill MPMLink Allows design and manufacturing engineers to concurrently develop manufacturing processes and engineering designs.
- o Windchill Supplier Management Helps companies select suppliers and manufacturers to create an Approved Manufacturer List and Approved Vendor List.

- Windchill PartsLink Classification and Reuse An internal design library that allows companies to better reuse parts and part designs.
- Windchill Archive Archive and restore selected information from the Windchill database.
- Windchill Business Report Author Uses Cognos 8 Business Intelligence to create and modify reports.

• Collaboration and project management

- Windchill ProjectLink For managing product development projects.
- o *ProductView Lite* Visualization collaboration capabilities that are included with *Windchill PDMLink* and *Windchill ProjectLink*.

• CAD and software integration

- Windchill Workgroup Manager for MCAD Incorporates design information from different MCAD packages into Windchill.
- Windchill Workgroup Manager for ECAD Incorporates design information from different ECAD packages into Windchill.
- Windchill Integration for Rational ClearCase Manage and synchronize software source code that's in Rational ClearCase.

• Enterprise integration

- Windchill Enterprise Systems Integration Synchronize information between Windchill and ERP systems.
- Windchill Info*Engine Standards-based integration tools.

Teamcenter

Editor: Siemens PLM Software

URL: http://www.plm.automation.siemens.com

Teamcenter is a PLM tool that aims to connect people throughout the lifecycle of a product with a single source of product and process knowledge (i.e. the designer / manufacturer). A quick description of Teamcenter capabilities is listed below:

- Bill of Materials Management
- Community Collaboration allows sharing PLM information and applications in real time between the different key participants.
- Compliance Management Teamcenter supports regulatory compliance mandates across multiple industries, ranging from product records management and archiving to document and records retention management:
 - o Environmental Compliance (REACH, WEEE, ELV and RoHS)

- o Medical Device Compliance (US FDA 21 CFR Part 11, 21 CFR Part 820)
- o Records Management (RMA DoD 5015.2)
- o Configuration Management (CMII)
- Export Control (ITAR)
- Content & Document Management allows to work with Microsoft Office through an advanced interface and to use language as SGML and XML to generate publications, and comply with S1000D standard.
- Engineering Process Management converts multi-CAD data into the CAD-neutral JT format automatically. Can also bring parts from different CAD systems into a visual mockup, where changes can be viewed in real-time.
- Enterprise Knowledge Foundation brings together company's planning, engineering, manufacturing and service people within a single, collaborative knowledge management environment.
- Lifecycle Visualization provides a view of products throughout their lifecycle with a scalable family of solutions that allow participants to visualize product data in 2D and 3D formats.
- Manufacturing Process Management
- Platform Extensibility Services set of platform extensibility services to help to realize value from Teamcenter quickly and cost-effectively.
- Portfolio, Program & Project Management help to organize resources and drive activities by executing projects against clearly defined goals.
- Reporting & Analytics basis on which to establish, measure and analyze key performance metrics to drive processes throughout the product lifecycle.
- Simulation Process Management can manage CAE specific geometry, meshed models, run ready decks, results, and reports.
- Supplier Relationship Management automates the process of supplier integration and manages supply chain design and process data; allows stakeholders to have access to suppliers' information.
- Systems Engineering & Requirements Management provides all individuals and functional teams with visibility to each requirement, and the knowledge behind it, throughout the lifecycle.

ENOVIA

Editor: Dassault Systèmes

URL: http://www.3ds.com/fr/products/enovia

Dassault Systèmes is a world leader in 3D and Product Lifecycle Management solutions since more than 25 years. One of DS six brands, ENOVIA delivers collaborative PLM solutions. The last version, the V6, includes:

- A Single PLM Platform for Intellectual Property Management global collaboration via a secure HTTP connection.
- Lifelike Experience intuitive interface, everybody can easily search information, communicate, collaborate and experience products in 3D online.
- Ready-to-use PLM Business Processes
- Lower Cost of Ownership standards compliance allows easy integration with existing systems and modeling of business processes.

ENOVIA can be customized to fit to the needs of each customer, but the complete fields which can already be covered are:

- Sales and Marketing
- Program Management
- Supplier Management
- Quality Management
- Product Integration and Synthesis provides a collaborative environment for product developers and reviewers to validate a digital mock-up and understand the factors that determine its quality, performance and cost, reducing the need for physical mock-up.
- Systems Engineering all developments are centralized on a single product definition, so that allows various engineering disciplines to work together.
- Product Analysis and Simulation can be integrated to CATIA, Abaqus and SIMULIA.
- Product Architecture linked easily to *CATIA* to bring collaboration capabilities.
- Internal System Design linked easily to *CATIA* to bring collaboration capabilities.
- Assembly Structures allows ongoing changes and various configurations of a same product to be followed and synchronized across the all supply-chain, constantly monitoring product performance and costs implications of design decisions
- Manufacturing supports **Design-for-Manufacturing** approach in order for design and manufacturing processes to be optimized concurrently, to reduce overruns, delays and last minute changes. Operations can be defined into the PLM system and can be simulated (*CATIA*) for evaluation, validation and illustration. More precise: the operation can be simulated and recorded into *CATIA*; the movie file can be linked to the product and shared through *ENOVIA*).

56

Service and Support – As the Design-for-manufacturing approach, ENOVIA supports
 Design-for-Maintainability approach to anticipate in the design maintenance operations,
 design changes and various configurations. ENOVIA also allows a good communication
 from engineering to in-service through Services Bulletins publication in order to track

changes.

<u>Comment:</u> The website does not provide a detailed description of *ENOVIA*'s capabilities, system requirements and licensing. Solutions to get more information can be to explore the various community blogs, to participate to an E-Seminar or to directly speak with users of the system.

EKM

Editor: ANSYS

URL: http://www.ansys.com/products/ekm

ANSYS Engineering Knowledge Manager (EKM) is a tool for simulation-based process and Simulation Data Management (SDM).

The functions of the different versions of EKM are listed in Table B1 (ANSYS 2010). The different versions are scalable to best fit to the customer needs.

Table B1 *EKM* Version Feature Comparison

Table B1 EKM Version	on Feature Comparison ANSYS EKM Desktop	ANSYS EKM Workgroup	ANSYS EKM Enterprise
Release Number	ANSYS 12.1	ANSYS EKM 2.0	ANSYS EKM 2.0
Installation and configuration requirements	Included in ANSYS 12.1	Out of box installation and usage, preconfigured with software components	Customized configuration, mix and match from the list of supported software components
Licensing (FlexLm-based standard ANSYS licensing)	Single user	Server, named users and simultaneous users	Server, named users and simultaneous users
Repository location	Local machine	Central server	Central server
User scalability	Single user	10- or 15-user configurations	Unlimited multiple users
Simulation data management feature scalability	Basic	Extended	Unlimited
Automated metadata extraction for ANSYS simulation files	Yes	Yes	Yes
User-defined property association	Limited functionality available	Yes	Yes
Advanced search	Yes	Yes	Yes
Keyword search	File name-based search available	File name-and-content-based search available	File name-and-content-based search available
Simulation Details report	Yes	Yes	Yes
Comparison report	Yes	Yes	Yes
Authentication mechanism (Windows® domain server or LDAP)	No	Yes	Yes
Dependency and pedigree	No	Yes	Yes
Change management, revision control, version control	No	Yes	Yes
Process management (the creation and publishing of simulation workflows)	No	Yes	Yes
Simulation collaboration using ANSYS EKM software as a web portal for publishing applications	No	Yes	Yes
Configuration/extension of metadata extraction and support for third-party simulation codes and other file formats	No	Yes	Yes
Object lifecycle	No	Yes	Yes
Bidirectional integration with commercial PLM/PDM systems	No	Yes	Yes
Integration with job submission	No	Yes	Yes
Distributed services (enables cache and batch services)	No	No	Yes

SimManager

Editor: MSC.Software

URL: http://www.mscsoftware.com

MSC.Software Corporation was formed in 1963 and is specialized in structural mechanics and multi-body simulation. *SimManager* is the MSC.Software's solution dedicated to SDM. The portfolio includes the following versions:

58

• SimManager Workgroup Edition – allows asset cataloging, simulation model and process repurposing or reuse, and provide meaningful and contextual search capabilities. This solution is based on a client-server architecture to be easily deployed and to allow access

to the data according to the roles defined to each user.

• SimManager Enterprise Edition — adds further value through modules that enable effective process management and automation over the simulation content management functionality that comes with the Workgroup Edition. This edition provides PDM integration via OpenPDM technology¹ to synchronize design and analysis communities. It provides compatibility with other CAE application through a web-browser interface including ANSYS, Abaqus and other popular tools. The solution also enables engineers to manage and track evolving simulation assembly models over the lifecycle of a product development program.

In all editions, *SimManager* enable users to scale up or down their solution depending on their needs.

SIMULIA SLM

Editor: Dassault Systèmes

URL: http://www.3ds.com/products/simulia

SIMULIA is the Dassault Systèmes brand that delivers a scalable portfolio of Realistic Simulation solutions. *SIMULIA SLM* is dedicated to the management of data produced by the simulation process. The main functions covered by *SIMULIA SLM* are:

- Traceability and Audit Trail: provides easy access to information that answer to the question "Who did what, why, how and when?".
- Backup and Archival: manages simulation data in a safe and secure environment.
- Collaboration: provides quickly relevant data to teams that need it.
- Process Automation: A process can be automated successfully only if the data used in the
 process is under formal management and if the process has reached an acceptable level of
 maturity.
- Scenario Definition: to simulate a lifecycle including maintenance operations and various configurations.

¹ Solution developed by Prostep AG to provide communication between different PLM and PDM systems both within a single company and partners.

B.4 Resources Management Tools

Sage ERP X3 Premium Edition

Editor: Sage Group plc

URL: http://www.sageerpx3.com

Sage is an English company founded in 1981 and engaged in development, distribution and support of management software and services for midsized and smaller businesses. *Sage ERP X3* is an international ERP system with choice of languages, currencies, enterprises, locations and legislations. The main functions are listed in Figure B3 (**SAGE 2010**):



Fig. B3 Description of SAGE ERP X3 functions

In Figure B3, MPS/MRP means Master Production Scheduling and respectively Material Requirement Planning, and RF data acquisition refers to the identification system by Radio-Frequency also known as RFID.

The main difference between the Standard Edition and the Premium Edition is the capability of managing several legislations only in the Premium Edition and also the fact that the Premium Edition is easily adaptable for a subsidiary of a group.

SAP Business Suite

Editor: SAP AG

URL: http://www.sap.com

SAP is a German software development and consulting corporation founded in 1972 which provides enterprise software applications and support to businesses of all sizes. *SAP Business Suite* is composed of the following components:

- *SAP CRM* includes marketing resource management, sales, and multiple communication channels (voice, e-mail, chat, text messaging and fax).
- *SAP ERP* includes the following applications:
 - SAP ERP Financials financial management software for reporting, controlling of cash flow and evaluating financial risk.
 - o SAP ERP Human Capital Management automates the processes of workforce analytics, workforce process management, workforce deployment and talent management.
 - o SAP ERP Operations covers the procurement process and integrates business partners. It also covers the inventory management, the transportation management and logistics.
 - o SAP ERP Corporate Services includes maintenance, project, travel, and quality management. And also includes Environment, health and safety management by providing internationals rules and legislations.
- *SAP PLM* global PLM solution which is not evaluated in this report because it has not been recommended or seen in others Completion Centers.
- *SAP Supply Chain Management* can model the existing supply chain to drive it real-time (demand, safety stock, distribution planning, etc). Features include order fulfillment, procurement, transportation, warehousing and manufacturing.
- *SAP Supplier Relationship Management* helps to monitor and evaluate suppliers, includes Catalog Management, Contract Management, and Supplier Collaboration.

Oracle E-Business Suite

Editor: Oracle

URL: http://www.oracle.com/us/products/applications/ebusiness

Oracle is a multinational corporation founded in 1977 and specialized in data management systems as well hardware as software.

Oracle E-Business Suite includes the ERP products as well as Supply Chain Management (SCM) and Customer Relationship Management (CRM) applications. Each application (more than 150) is licensed separately so companies can select the combination that is suitable for their business processes. The main applications included are:

- *Oracle CRM* includes real-time and historic analytics (pre-built reports and dash boards or customized) for tracking and analyzing key performance indicators.
- Oracle Financials includes include General Ledger, Cash Management, Payables, Receivables, Fixed Assets, Treasury, Property Management, Financial Analyzer and a self-service expenses function.
- Oracle Human Capital Management global, Web-based, single system. Includes a flexible payroll engine, one central training catalogue (on-line), forums and chat rooms, a recruiting solution and a talent management solution.
- Oracle Procurement provides a shopping system that allows employees to manage and track their own orders while the Purchasing department retains central control. Also include a internet portal for communication with suppliers, different analytics (including the extended supply chain costs like transportation, insurance, etc) and supplier performance evaluation.

Microsoft Dynamics

Editor: Microsoft

URL: http://www.microsoft.com/dynamics

Microsoft was founded in 1975 and their key products are *Windows* and *Office*. The Microsoft Business Solutions group was formed after the acquisition of Great Plain Software in 2001 and Navision in 2002.

The Microsoft Business Solutions are very familiar with Microsoft environment (*Windows* and *Office* at the condition to have recent versions) but only run on *Windows Server* platforms and with *Microsoft SQL Server* databases.

"Every solution in our line of familiar and adaptable enterprise resource planning (ERP), customer relationship management (CRM), and retail management products works like and with Microsoft software your people use every day." (Microsoft 2010d).

The different solutions under the name Microsoft Dynamics are the following:

- AX Solutions for midsize and larger organization that works with familiar Microsoft software. Formerly Axapta, it has been extended after the acquisition in 2009 of Fullscope Inc. (process manufacturing solution), Computer Generated Solutions Inc. (professional service solution to manage projects, resources, financial transactions and billing) and LS Retail EHF (store management with point-of-sale, merchandising, ERP capabilities). The three ready licensing options are named Business Essentials, Advanced Management and Advanced Management Enterprise. A lot of functions for Human Resource Management are only available as additional components.
- *CRM* Divided in three CRM solutions: Sales, Customer Service and Marketing.
- *GP* (formerly Great Plains Software) for growing and midsize companies. Also available in Business Essential and Advanced Management editions, it is possible to add modules.
- *NAV* (formerly Navision) for small and midsize organizations looking for a complete ERP solution (fast, easy and simple). It covers Sales and Marketing, Human Resource Management, Project Management and Service Management. Provides industry specific functions. Is easy and simple to customize.
- *POS* for retail store management.
- *RMS* is a Retail Management System for small and mid-market retailers.
- *SL* business-management solution for midsize organizations specialized to help project-driven. Available in Argentina, Chile, Mexico and United States in English and Spanish.